# SAMPEVICSING\*\* II


APPLIES IN 3 EASY STEPS



800.818 4726 | sammedical.com NSN #6515-01-509-6866 (OD Green)



## OVER-ENGINEERED to be the best product for your patient



#### **Functional, Minimalist Design**

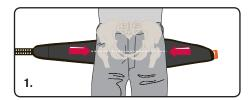
The SAM Pelvic Sling II is the first and only force-controlled circumferential pelvic belt. It is scientifically proven in peer-reviewed studies to safely and effectively reduce and stabilize open-book pelvic ring fractures.

The SAM Pelvic Sling II offers a simple one-piece design with no detachable hardware. It is compact, easy to use (only three steps), and quick to apply (usually in less than one minute). Our standard size fits, without cutting or trimming, 98% of the adult population. It does not require a fine touch to operate and gives clear feedback by sound and feel to confirm correct application. The buckle is programmed to stop your pull once the correct compression force has been obtained. Two prongs are released from the buckle which stops the belt from further tightening.

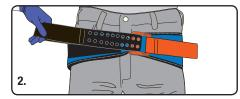
The sling is durable and unaffected by extremes of moisture and temperature or by exposure to hard or sharp objects. It is also radiolucent, MRI safe, and can be cleaned for re-use with common detergents or anti-microbial solutions.

<sup>\*</sup>The buckle contains two stainless steel springs. Researchers have stated that "Artifacts proved negligible and did not affect posterior fracture visualization". (Krieg clinical trial)

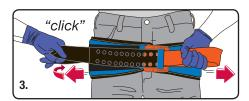
## **Applies in 3 Easy Steps** no trimming, no cutting, no guessing



Remove objects from patient's pocket or pelvic area. Place SAM Pelvic Sling II black side up beneath patient at level of trochanters (hips).



Place **BLACK STRAP** through buckle and pull completely through.



Hold **ORANGE STRAP** and pull **BLACK STRAP** in opposite direction until you hear and feel the buckle click. Maintain tension and immediately press **BLACK STRAP** onto surface of SAM Pelvic Sling II to secure. You may hear a second click as the sling secures.

## Limits Compression To An Effective Force

The SAM Pelvic Sling II was designed not to over-tighten or under-tighten, unlike other commercial binders which allow unlimited force to be applied to the patient. Researchers at Legacy Health System utilized cadaver studies and clinical trials to determine the optimum range of force required to safely and effectively close an unstable pelvic fracture.

The SAM Pelvic Sling II's patented Autostop buckle is programmed to stop your pull once the correct compression force has been obtained. This is vital in high stress environments where over-tightening by emergency medical personnel under duress could potentially be extreme and harmful.

Trauma surgeons around the world recognize the importance of stabilizing pelvic fractures during the critical first "golden hour" following severe trauma. Because of the potentially devastating hemorrhage associated with such fractures, standard first aid protocol includes applying some type of circumferential binder around the victim's hips.



Part No.	SAM® Pelvic Sling II Description
SL556652-SM	Small: Hip Circumference: 27-47" (69-119cm)
SL556652	Standard: Hip Circumference: 32-50" (81-127cm)
SL556652-LG	Large: Hip Circumference: 36-60" (91-152cm)
SL556652-0D	Military: Olive, Hip Circumference: 32-50" (81-127cm)

### **Research Studies**

In a Sling: An Integrated Review of Pelvic Binders as a Best Practice; Hall, Nicholas, Giodt, David; EMS1.com; 2013 Feb. 5.

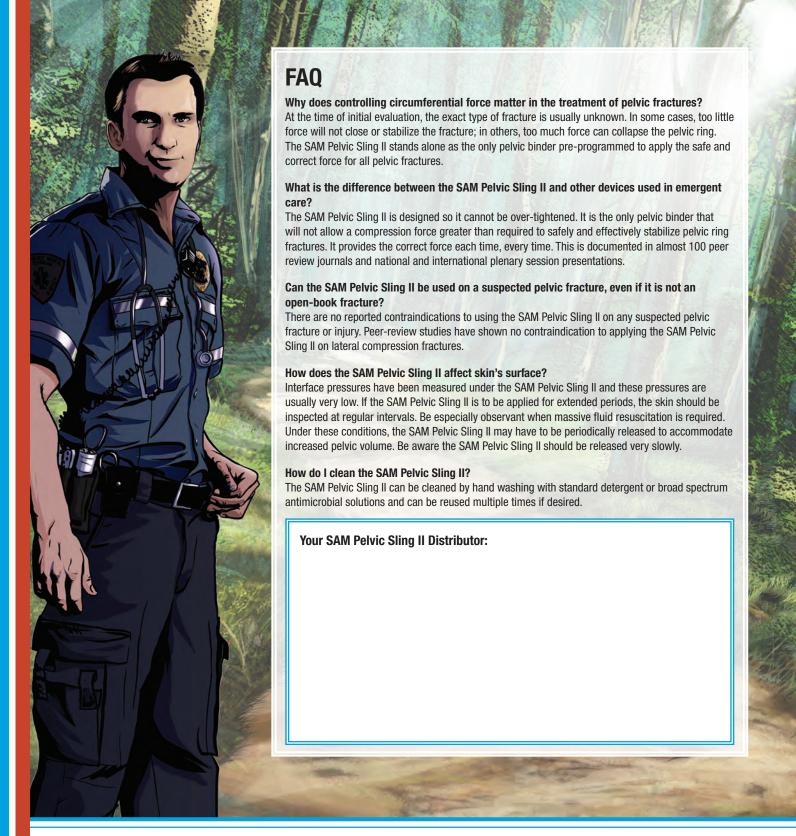
Car Versus Bicycle: Conclusion; David W. Ross, DO, FACEP, Carol Wichman, BSN, MSN, and Mike MacKinnon, BSN, CEN, CCRN, CCFRN; Air Medical Journal; 28:6, 268-271, 2009.

New Concepts in the Prehospital and ED Management of Pelvic Fractures; Marvin A. Wayne, MD; Israeli Journal of Emergency Medicine; 6:1, 39-42, 2006

Emergent Stabilization of Pelvic Ring Injuries by Controlled Circumferential Compression: A Clinical Trial, James C. Krieg, MD, Marcus Mohr, MS, Thomas J. Ellis, MD, Tamara S. Simpson, MD, Steven M. Madey, MD, and Michael Bottlang, PhD; Journal of Trauma; 59:659-664, 2005.

Noninvasive Reduction of Open-Book Pelvic Fractures by Circumferential Compression; Bottlang, M., Simpson, T., Sigg, J., Krieg, J.C., Madey, S.M., Long, W.B.; Journal of Orthopedic Trauma; 16:6, 367-73, 2002.

Emergent Management of Pelvic Ring Fractures with Use of Circumferential Compression; Bottlang, M., Krieg, J. C., Mohr, M., Simpson, T. S., Madey, S.M.; Journal of Bone and Joint Surgery; 84-A (Supplement 2): 43-47, 2002.



#### **ABOUT SAM MEDICAL PRODUCTS**

SAM® Medical Products is committed to bringing innovative solutions to market that meet the challenging needs of emergency medicine, the military, law enforcement, and hospitals around the world. Our SAM® Splint is the gold standard of flexible splints. We take pride in creating quality products that raise the bar. Our product lines focus primarily on fracture management and wound care, and include the SAM® Splint, SAM® Pelvic Sling II, SAM® Soft Shell Splint, Blist-0-Ban®, BursaMed®, the SAM® Chest Seal, and the SAM® Junctional Tourniquet. Headquartered in Wilsonville, Oregon, our products are distributed globally in over 60 countries. Find out more at www.sammedical.com.

